# ELECTRICAL & COMPUTER

# Zetron: Internet of Life Saving Things (loLST)

Team: Hong Zhang, Shen Yao, Tianning Li Industry Mentor: Len Cayetano Faculty Mentor: Jim Peckol

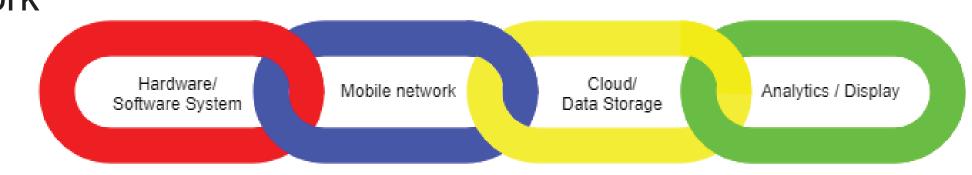


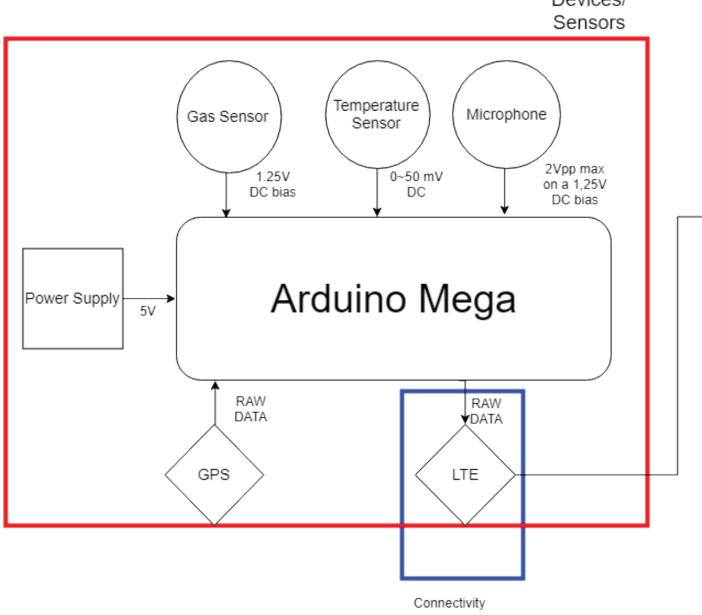
### **Problem Statement**

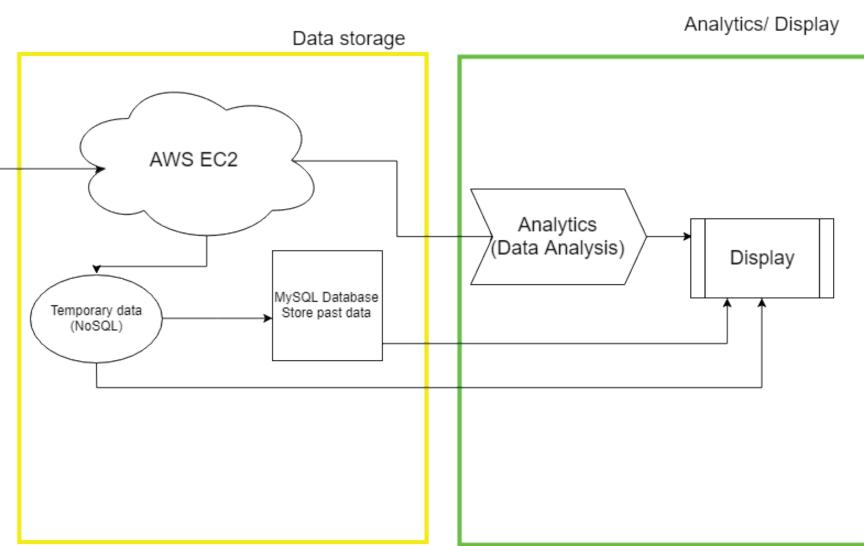
During a fire, a firemen's priority is to save lives and recently firemen's safety has been an increasing priority. We are creating a system that helps firemen/first responders better respond to these dangers and improve their ability to save lives.

# System Requirements

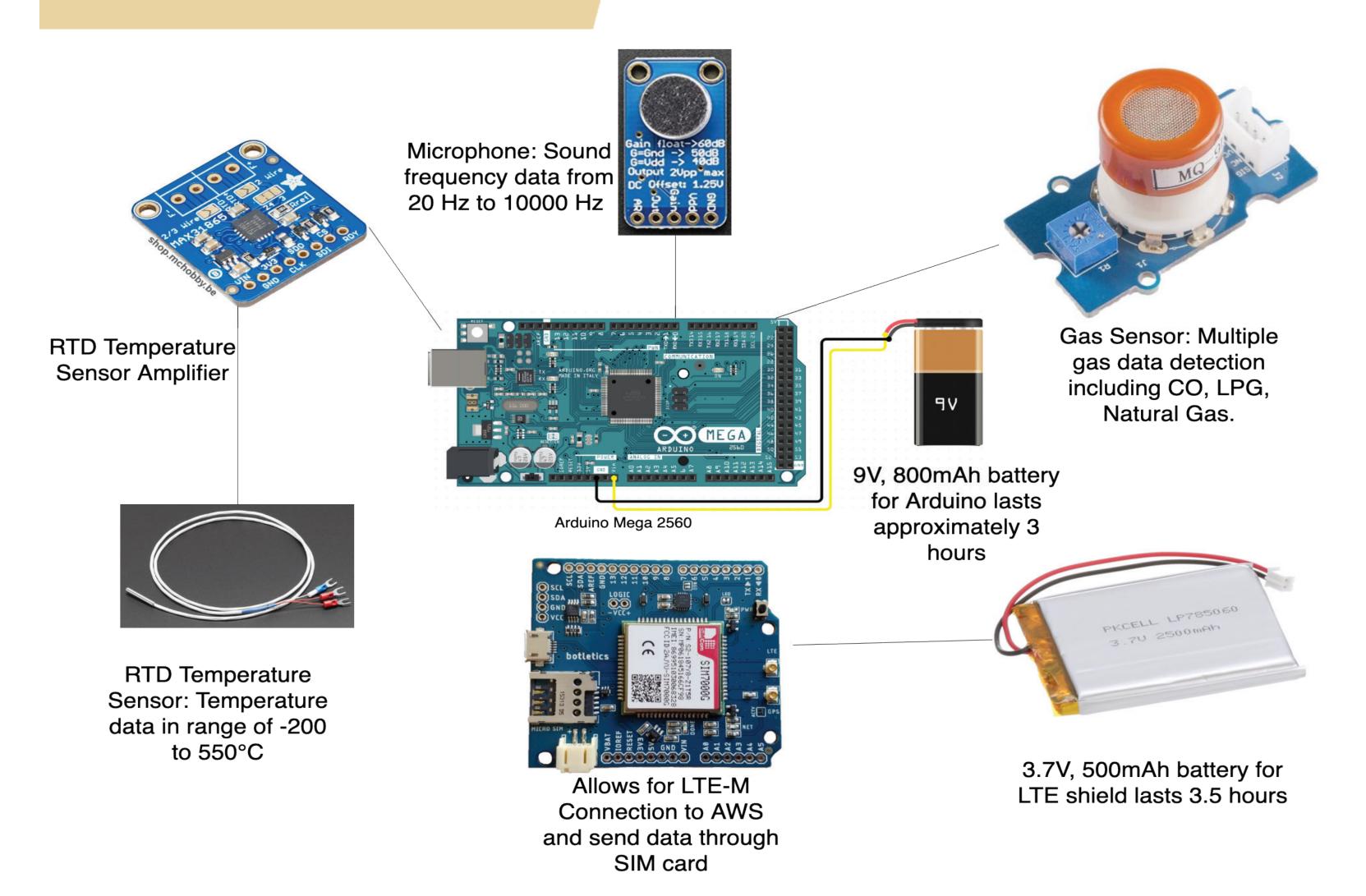
- Hardware/Software System to collect life-saving data
- Ability to operate on mobile network
- Cloud to store data
- Analytics to display information
- Security to provide reliability







### Hardware/Device



## Discussion/Future Work

As we wrap up the project, there are many considerations and things we have thought about for the future. One of the main things is going to be trying to downsize the prototype to a more portable form. The number of sensors/data we can use can be expanded as well. Developing a better support structure for multi-device analytics and support should be considered. There is potential for feature/usage expansion.

### Connectivity

#### Selected LTE-M over LTE

- Low powered network connectivity
- Longer battery life for the device
- Costs less because of lower data rate

#### Hologram Sim Card to Enable LTE-M Connectivity

- Good coverage/performance through multi-carrier support
- Developer Tools

#### **Interaction with Amazon EC2 Service**

- HTTP Protocol: Request Message ("Get" Method)
  - Method for sending information to EC2 Service
  - Direct method to send data (Once per second)
  - Does not require routing through Hologram platform







## Dashboard Interface/Analytics

#### Security

- Login system for data/interface access
- Page access is per role/user profile
- Session expires after a certain amount of time
- Database secured by AWS, only developer have access

#### Back-End

Keep track of user activity, data transfer and receiving

#### Front-End

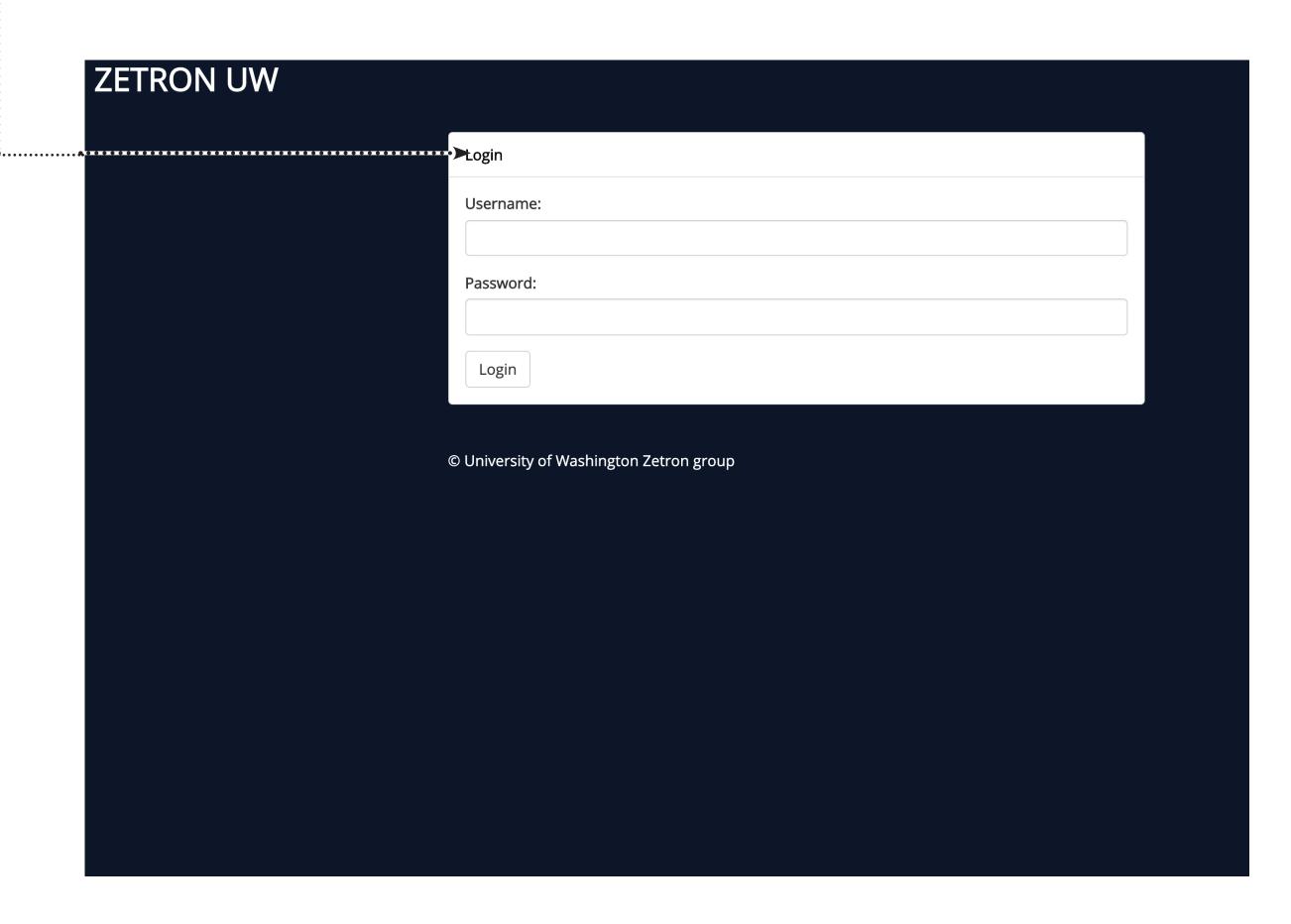
- Responsive web design: adapt to different window size
- Display website and information
- Javascript: handle data update
- D3.js library: data visualization

#### **Information**

- Multi-device data display
- Real-time & archive data display (Charts & Graphs)

#### Analytics

- Highlight Hazard Levels
  - Temperature: Extreme temperatures
  - Gas Data: Toxic, flammable, or explosive gasses
- Mapping Data with GPS Longitude + Latitude Coordinates
  - Temperature/Gas: Source detection
  - Microphone: Picking up SOS frequency + Distance



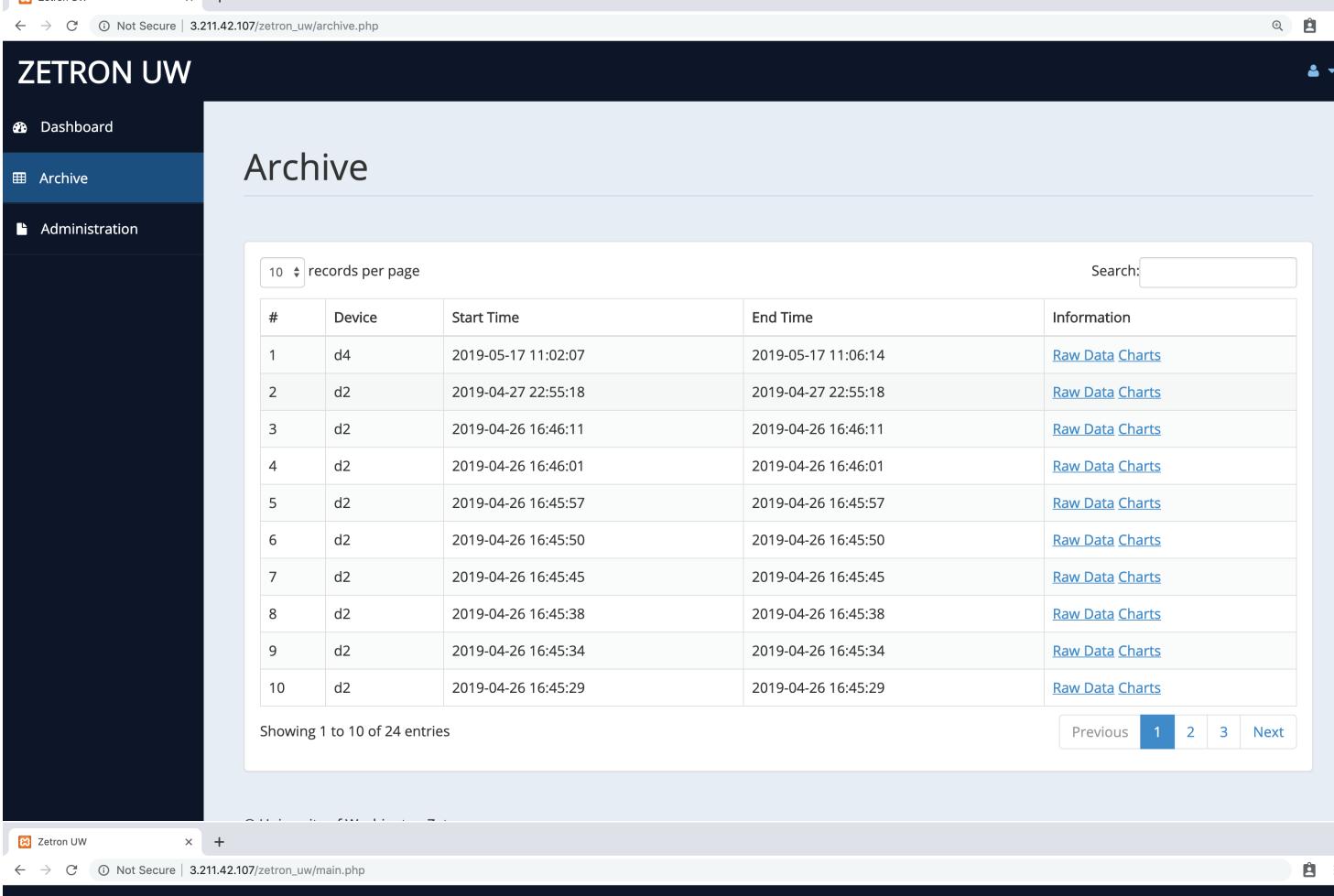
## Data Storage & Management

#### Real-time data

- Stored in NoSQL Database
- Faster access
- Flexible (Database schema is the same when new sensors are added)

#### **Archived data**

- Store in AWS Relational Database Service (RDS) MySQL Database
- Each row stores a session which includes the start/end time and data
- Database compatibility w/ Microsoft Azure and Google Cloud Storage





# Acknowledgements

Elon Honjaya - Zetron Team Noelle Maser - Zetron Team

Goson Gu - Zetron Team Fire Station 27 Team (Kirkland)

### References

- https://intelilight.eu/technology/intelilight-lte-m-compatible-streetlighting-remote-management/
- https://hydeparkangels.com/portfolio/hologram-logo/
- https://www.educative.io/edpresso/what-is-amazon-ec2